# **4CMENB MULTICOMPONENT MENINGOCOCCAL VACCINE DEVELOPED FOR SEROGROUP B MENINGOCOCCI ELICITS CROSS-REACTIVE IMMUNITY AGAINST SEROGROUPS C, W AND Y**

Mariagrazia Pizza<sup>1</sup>, Gabriella De Angelis<sup>1</sup>, Monica Moschioni<sup>1</sup>, Sara Tomei<sup>1</sup>, Brunella Brunelli<sup>1</sup>, Maria Giuliani<sup>1</sup>, Stefania Bambini<sup>1</sup>, Ray Borrow<sup>2</sup>, Heike Claus<sup>3</sup>, Maria C.O. Gorla<sup>4</sup>, Eva Hong<sup>5</sup>, Ana P.S. Lemos<sup>4</sup>, Jay Lucidarme<sup>2</sup>, Muhamed-Kheir Taha<sup>5</sup>, Ulrich Vogel<sup>3</sup>, Maurizio Comanducci<sup>1</sup>\*, Sonia Budroni<sup>1</sup>, Marzia M. Giuliani<sup>1</sup>, Rino Rappuoli<sup>1</sup>, Philip Boucher<sup>6</sup> and Alessia Biolchi<sup>1</sup>

<sup>1</sup>GSK, Siena, Italy; <sup>2</sup>Meningococcal Reference Unit, Public Health England, Manchester Royal Infirmary, Manchester Royal Infirmary, Manchester, United Kingdom; <sup>3</sup>Institute for Hygiene and Microbiology, University of Würzburg, Germany; <sup>4</sup>Adolfo Lutz Institute, São Paulo, Brazil; <sup>5</sup>Institut Pasteur, Paris, France; <sup>6</sup>PRA Health Sciences c/o GSK, Fort Washington, PA, USA \*Present Affiliation: Via L. da Vinci 4, 44042 Cento (FE), Italy

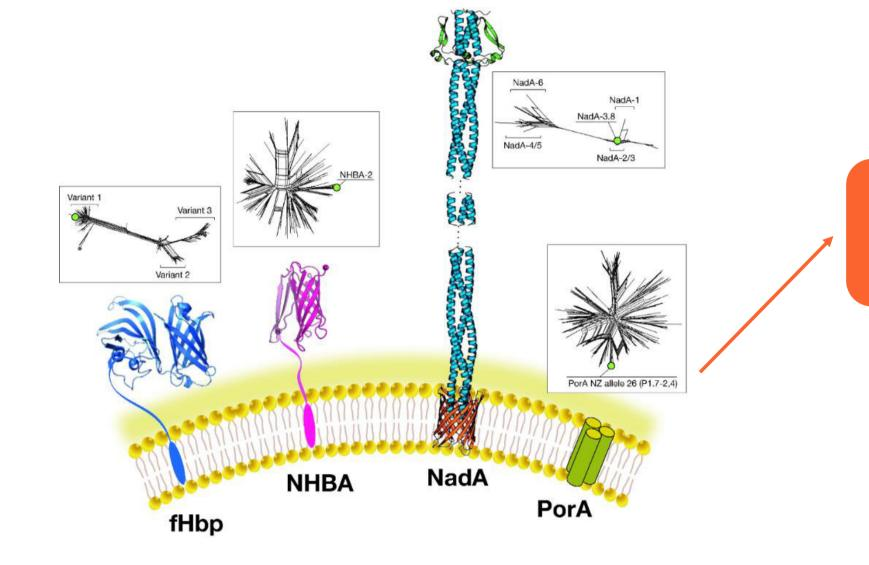
## **BACKGROUND AND AIM**

Invasive meningococcal disease (IMD) is mostly caused by Neisseria meningitidis serogroups: A, B, C, W, Y, and X and has the highest incidence in infants and adolescents.<sup>1</sup>

The multicomponent meningococcal serogroup B vaccine (4CMenB, Bexsero, GSK) is designed for broad coverage against MenB strains and currently indicated for active immunisation against IMD caused by MenB.<sup>2</sup>

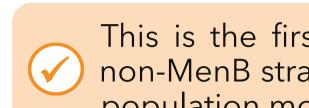
However, genes encoding the 4CMenB vaccine antigens are also expressed and conserved in strains belonging to other meningococcal serogroups.<sup>3</sup>

Are antibodies raised by 4CMenB immunisation able to kill non-MenB strains?

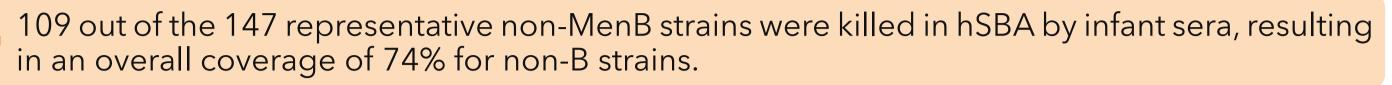


# CONCLUSIONS

4CMenB antigens are present in non-MenB meningococcal strains, with varying sequence relatedness and expression level.



This is the first example in which an epidemiologically representative large panel of 147 non-MenB strains have been tested against sera raised by 4CMenB vaccination in infants, the population most impacted by IMD.





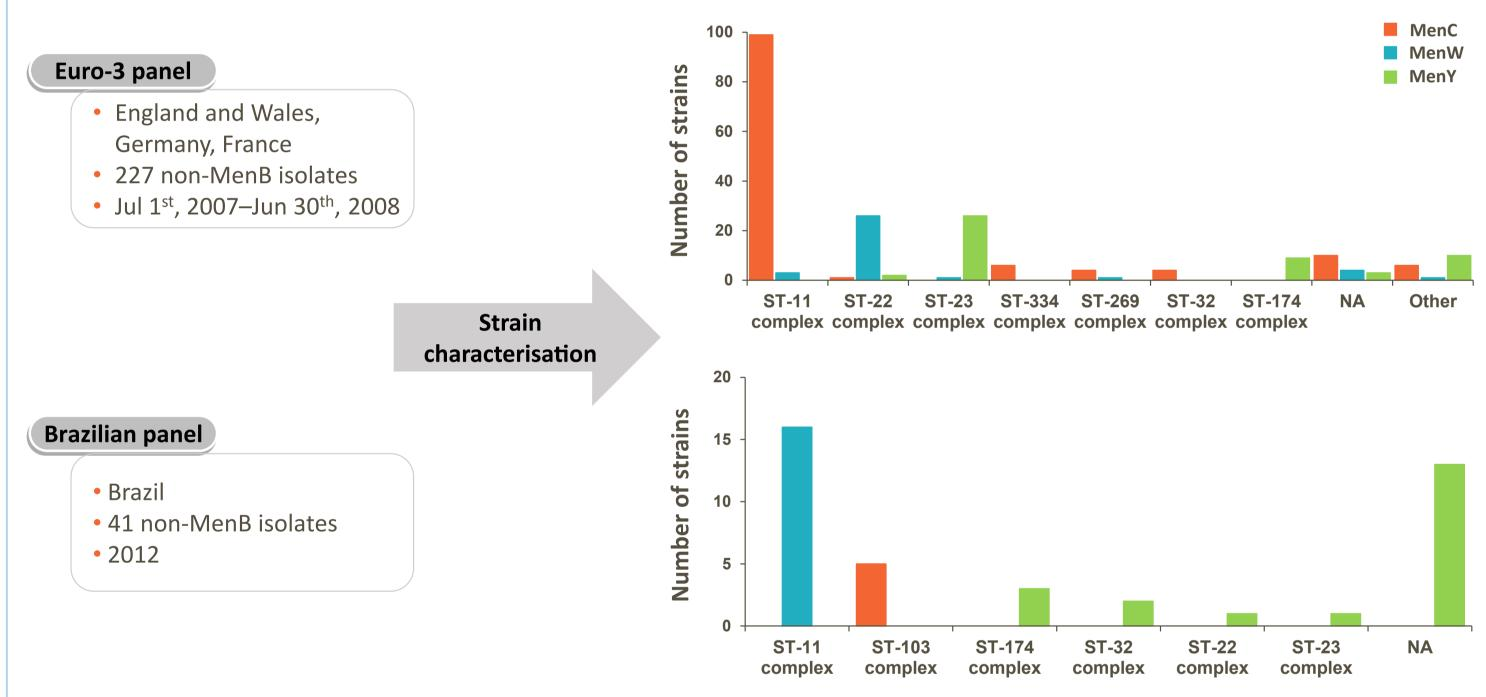
This data set has important implications for vaccine choice and clinical practice, as it supports and expands on earlier findings of 4CMenB vaccination cross-immunity against prevalent IMD-causing

AIM OF THE STUDY: Infant sera taken after 4CMenB immunisation was tested for the ability to induce complement-mediated bactericidal killing of non-MenB strains

fHbp, factor H binding protein; NHBA, Neisserial Heparin Binding Antigen; NadA, Neisseria adhesin A; PorA, porin A.

### MATERIALS AND METHODS

IMD isolates were collected from different countries to ensure that the tested panels are representative of circulating strains and for accuracy of estimation of vaccination impact on non-MenB strains were classified by serogroup, multilocus sequence typing (MLST) and antigen sequence typing.

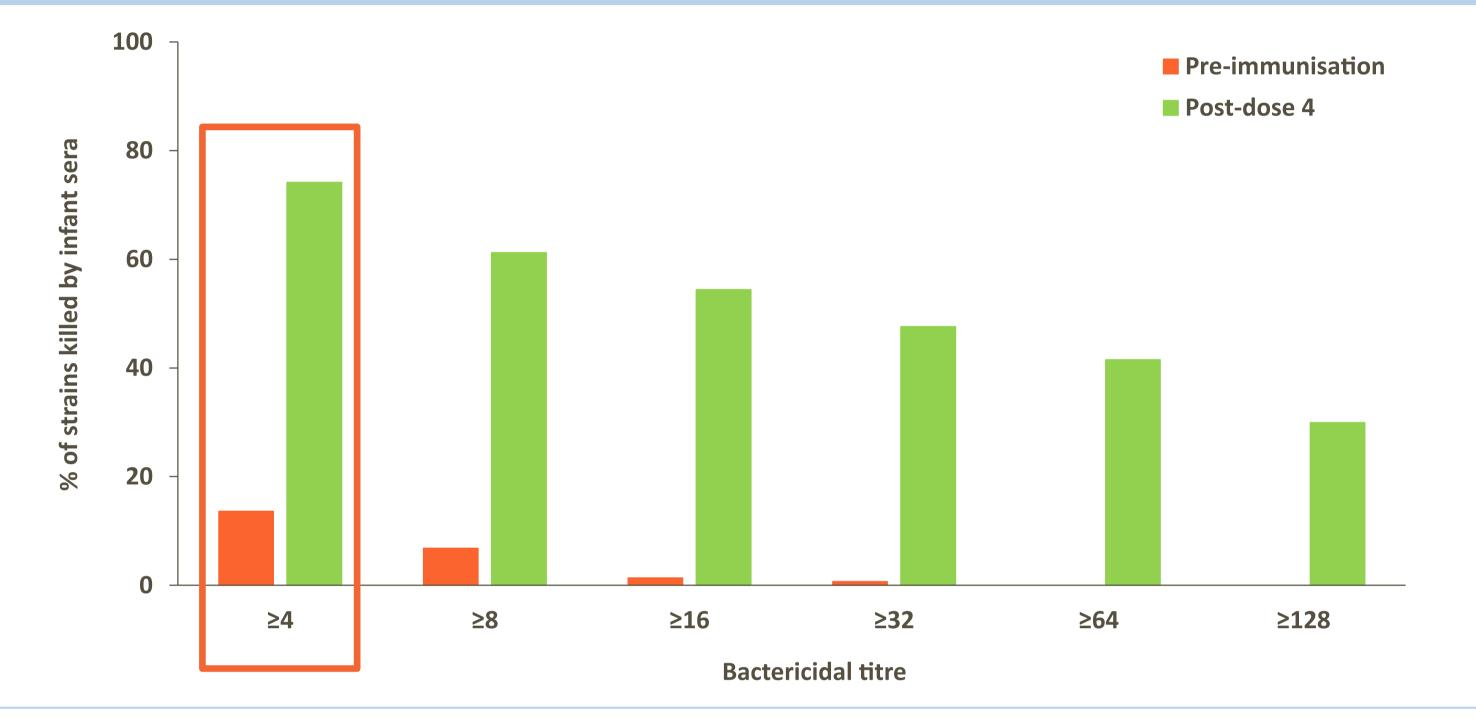


non-MenB serogroups C, W and Y.

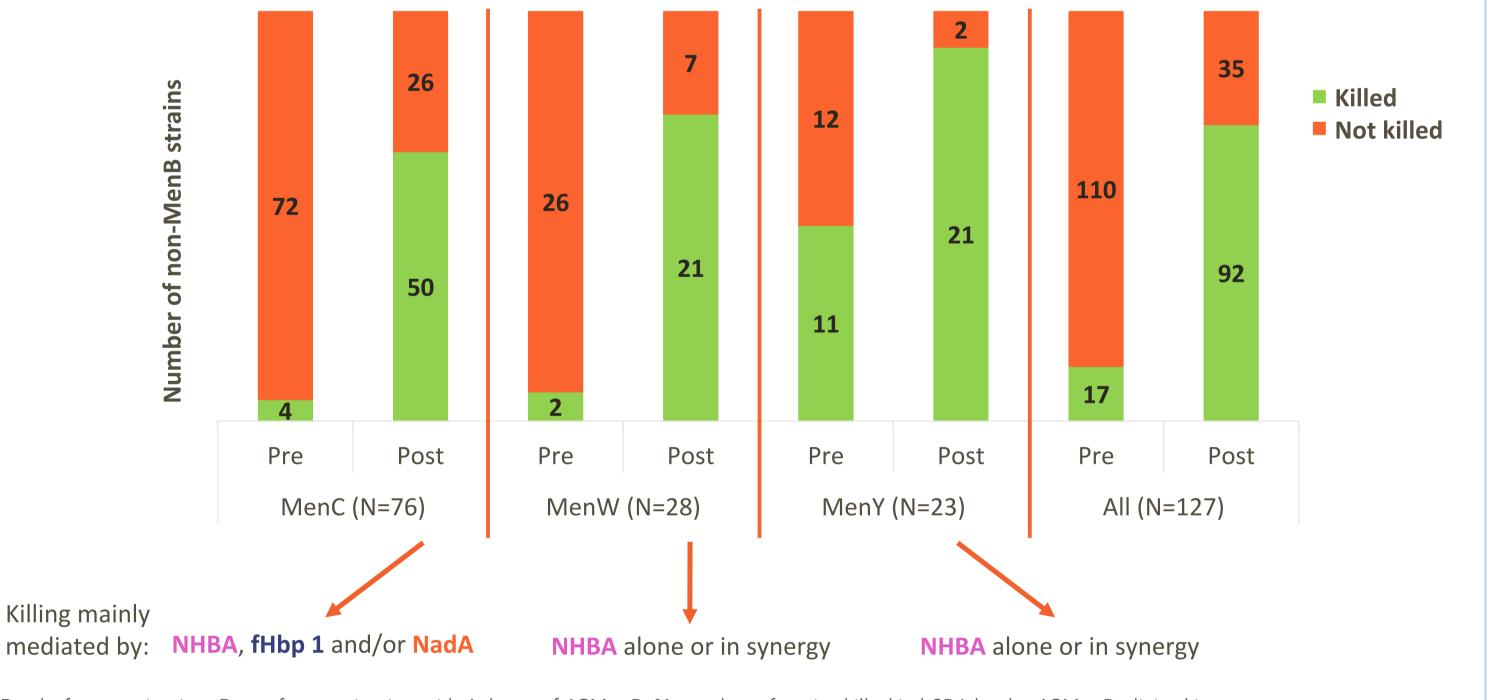
### RESULTS

The majority of 147 non-MenB strains were killed by bactericidal activity of sera from 4CMenB vaccinated infants in Euro-3 and Brazilian panels.

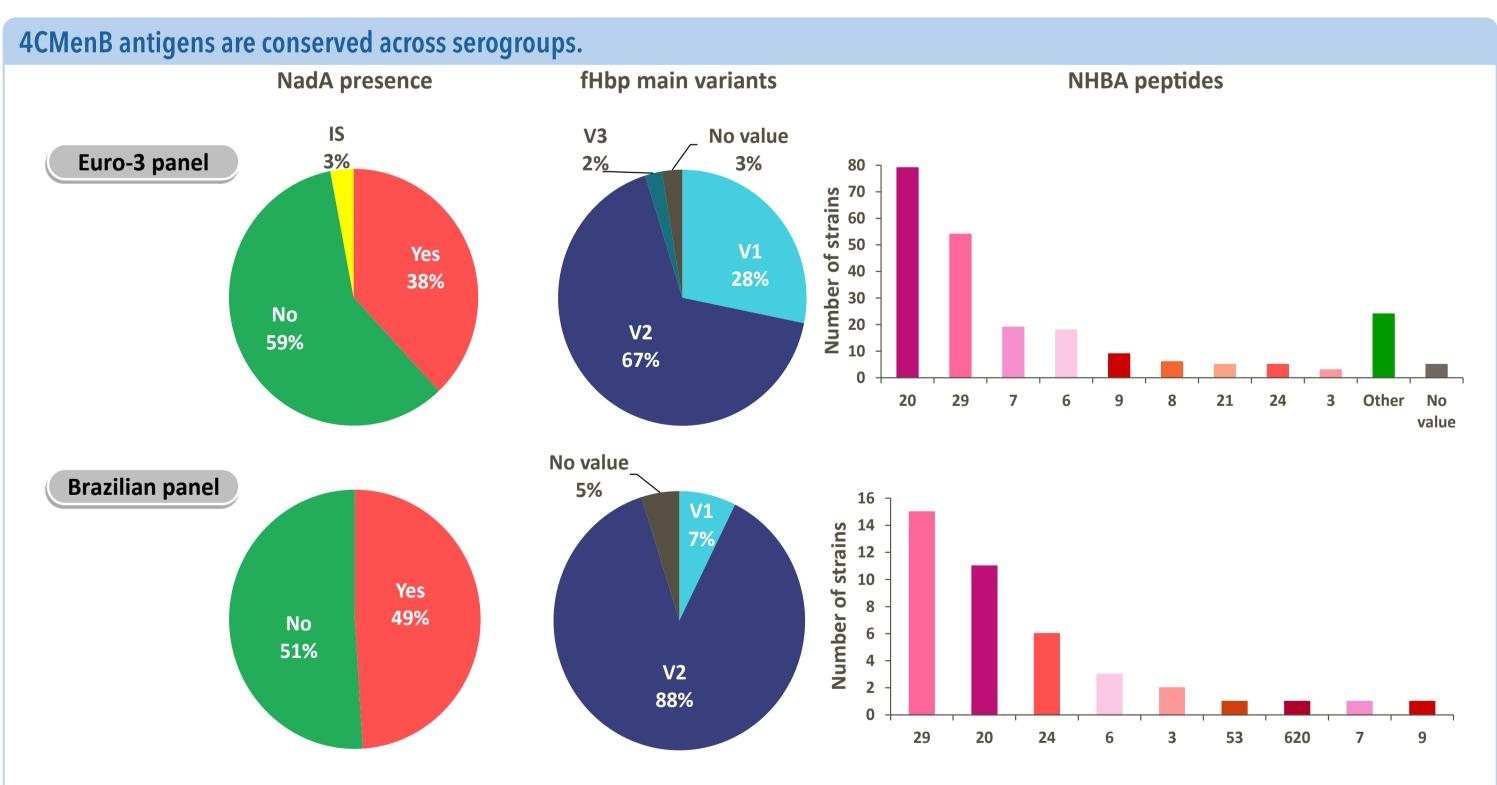
Bactericidal activity of the infant sera against non-MenB strains showed that 74.1% of tested strains were killed by infant sera post-dose 4.



The percentages of Euro-3 non-MenB strains killed by infant post-immunisation sera was 72% (hSBA titres ≥4).



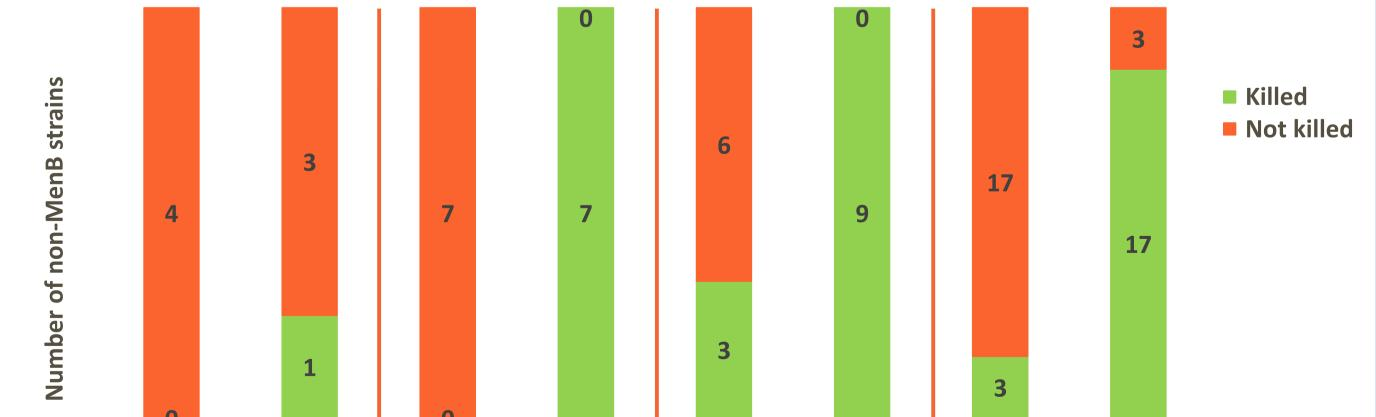
ST, sequence type; NA, a ST which was not assigned to any clonal complex or not defined; Other, a ST for which less than 1% of isolates were identified.



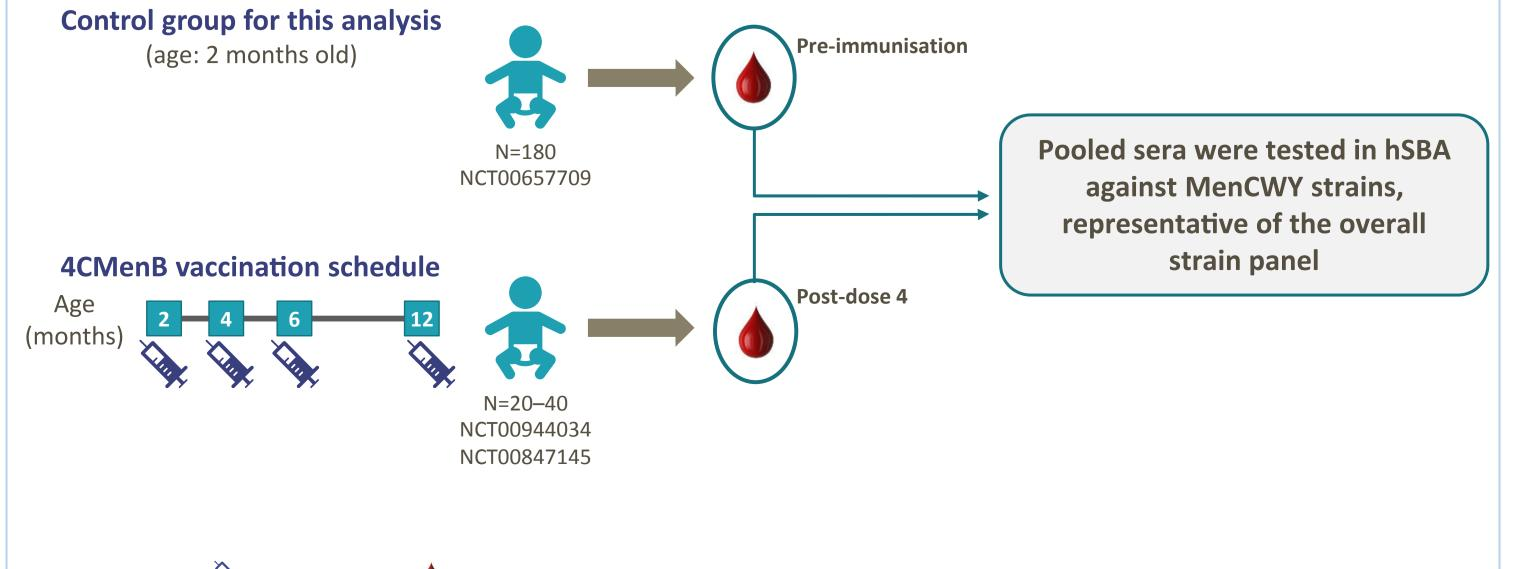
Note: 4CMenB contains fHbp variant 1, NHBA peptide 2, and NadA. IS, insertion sequence-disrupted gene; V, fHbp variants; No value, new fHbp and NHBA variants and subvariants; **Other**, peptides other than those listed and present in less than 1% of isolates.

**Pre**, before vaccination; **Post**, after vaccination with 4 doses of 4CMenB; **N**, number of strains killed in hSBA by the 4CMenB-elicited immune sera.

The percentages of Brazilian non-MenB strains killed by infant post-immunisation sera was 85% (hSBA titres ≥4).



Strains representative of different clonal complexes and antigen STs were randomly selected and tested using serum bactericidal activity assay using human complement (hSBA).



N, number of infants; 🦠, 4CMenB vaccine ; 🌢, blood sample.

Post Post Pre Post Post Pre Pre Pre All (N=20) MenC (N=4) MenW (N=7) MenY (N=9) Killing mainly mediated by: NadA and NHBA alone or in synergy

#### References

1. Jafri et al. Popul Health Metr. 2013;11:17; 2. EMA. Bexsero Assessment Report. 2012. Product Information; 3. Bianchi et al. J PrevMed Hyg. 2015;56:E140-3.

### Funding

GlaxoSmithKline Biologicals SA funded this study and the development of abstract and poster presentation. Data first presented at ESPID, May 6-11, 2019, Ljubljana, Slovenia and EMGM, May 27-30, 2019, Lisbon, Portugal.

### **Trademark statement**

Bexero is a trademark of the GSK group of companies.

#### Acknowledgements

Medical writing and editorial support were provided by Ioana Anamaria Sima and Adrian Kremer (Modis c/o GSK).



Presenting author: Mariagrazia Pizza; mariagrazia.x.pizza@gsk.com

Meningitis and Septicaemia Conference (MRF), London, UK, 05–06 November, 2019